
Pumpkin Patch

Foundation Paper Pieced Quilt Block Pattern By Center Street Quilts Finished Size Options: 3" x 3", 6" x 6", 9" x 9"



Pumpkin Patch Quilt Block

Foundation Paper Pieced Pattern By Center Street Quilts centerstreetquilts.com

Finished Size Options: 3" x 3", 6" x 6" and 9" x 9"

Before you begin:

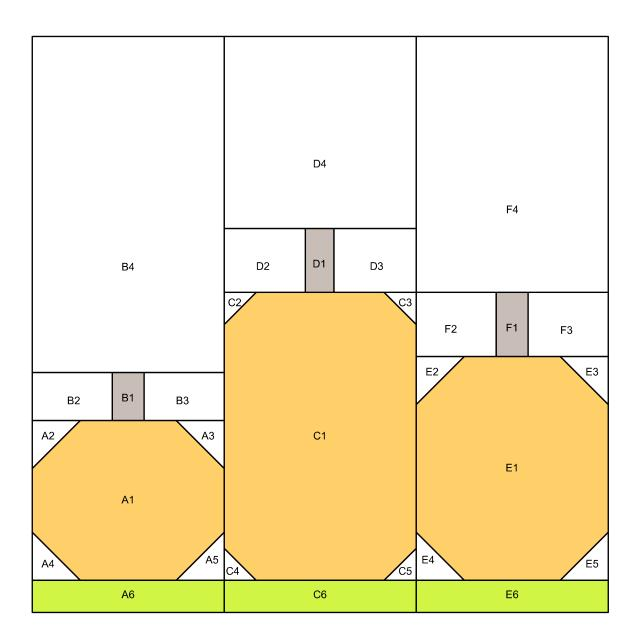
- Basic knowledge of Foundation Paper Piecing (FPP) is expected for this pattern.
- When you print the pattern, make sure your printer is set to print at "Actual Size" or "100%" (not "Fit to page" or "Scale."). There is a one inch line on the pattern page that can be used as a reference.
- The pattern pieces all include a I/4" seam allowance (the outer solid line) and are shaded in for easy color identification. Remember that the pattern pieces will be a mirror image of the completed block.
- · Shorten your stitch length to make tearing the paper easier.
- Backstitching at the beginning and end of each seam will help secure your seams and add strength as the paper is being torn away.
- Pattern is for personal use only. Do not copy, sell, or distribute without written consent.
- License to sell: You may sell items made using this pattern as a small, independent seller. Please credit the pattern design to Center Street Quilts.

Assembly Instructions:

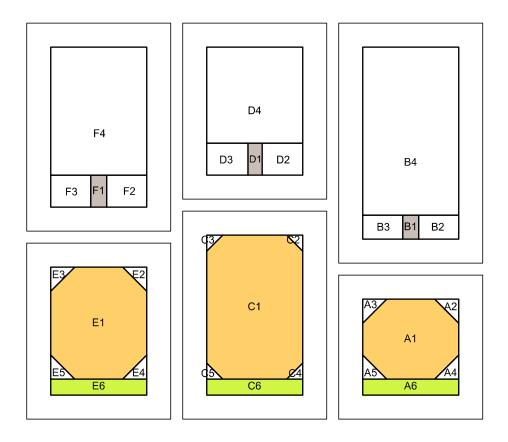
After piecing each of the individual sections, assemble the block in the following order:

A + B = AB C + D = CD E + F = EFAB + CD + EF = ABCDEF

Pumpkin Patch Quilt Block Block Diagram

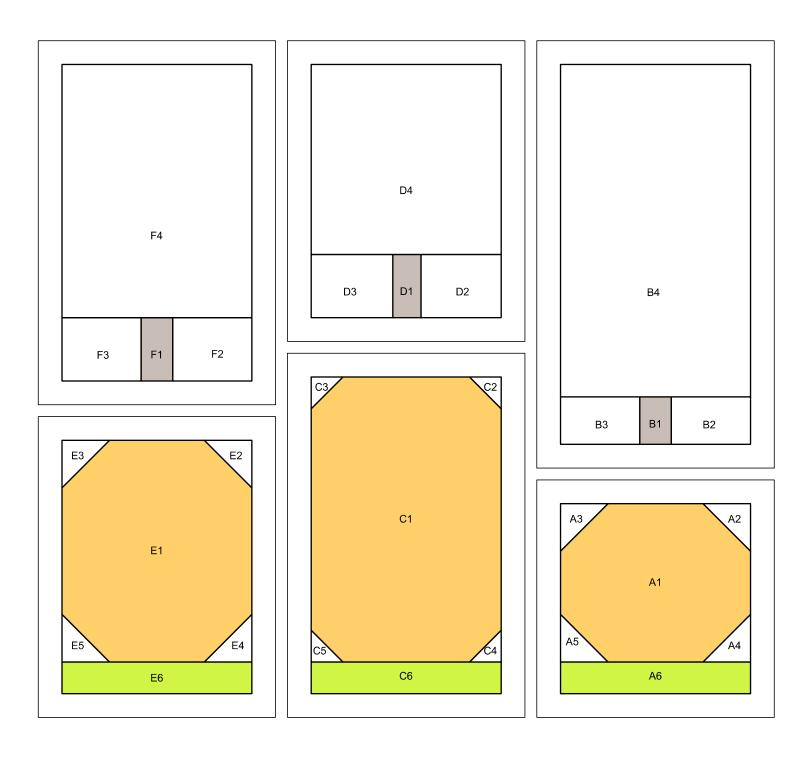


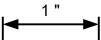
Pumpkin Patch Quilt Block Finished Quilt Block Size: 3" x 3"



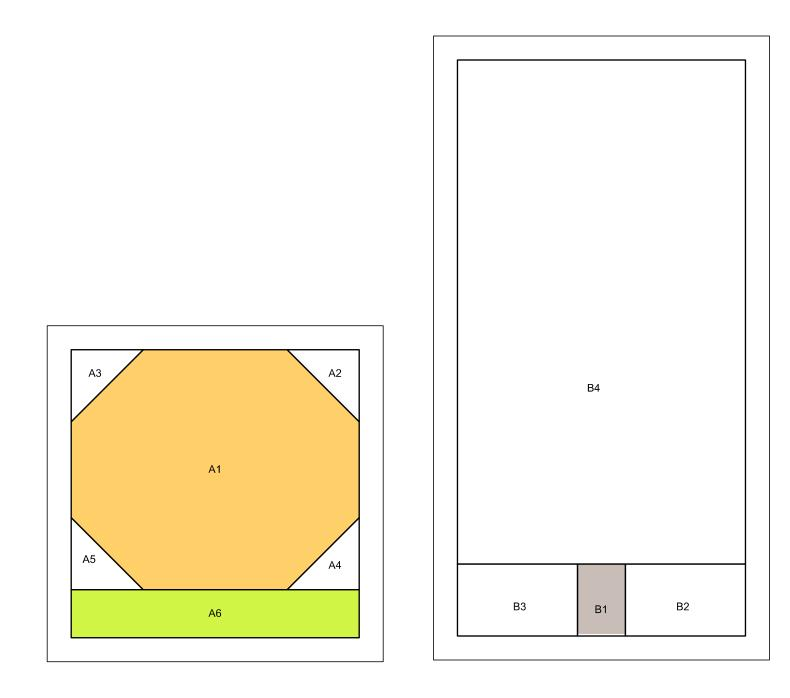
1 "

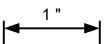
Pumpkin Patch Quilt Block Finished Quilt Block Size: 6" x 6"



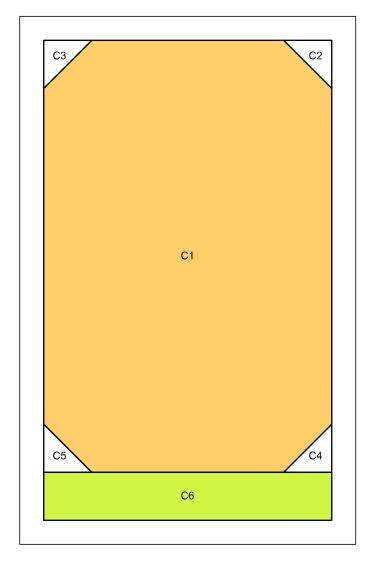


Pumpkin Patch Quilt Block Finished Quilt Block Size: 9" x 9" Pattern Page I of 3

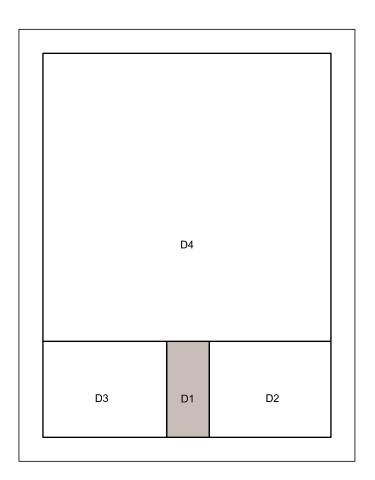




Pumpkin Patch Quilt Block Finished Quilt Block Size: 9" x 9" Pattern Page 2 of 3

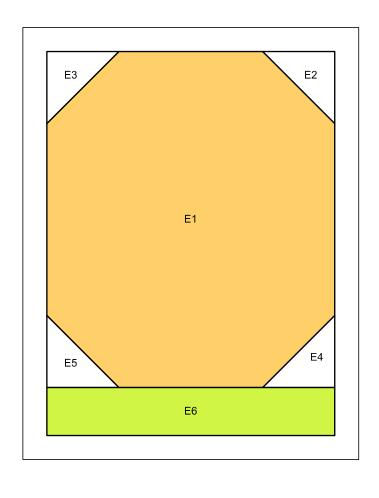


1 "

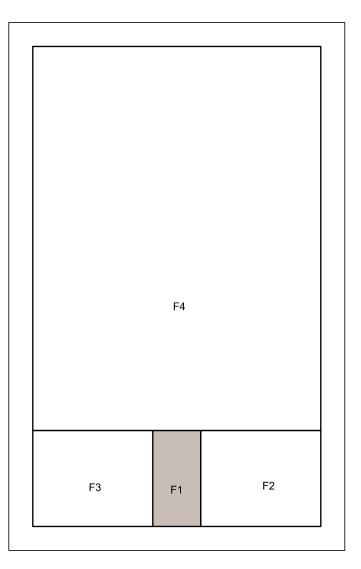




Pumpkin Patch Quilt Block Finished Quilt Block Size: 9" x 9" Pattern Page 3 of 3



1 "



Pumpkin Patch Quilt Block #centerstreetquilts © Center Street Quilts 2019